



# **CompStor Novos®**

## Accelerated, Highly-Accurate Variant Calling using a Memory Optimized, Multi-Node Appliance

Various hardware accelerators have been used to speed next generation sequencing (NGS) variant calling pipelines. OmniTier has developed a more flexible, memory-centric architecture to address compute bottlenecks in human whole genome sequencing (WGS). CompStor Novos<sup>®</sup> significantly reduces analysis time while boosting accuracy in alignment and assembly based variant calling. CompStor Novos<sup>®</sup> *alignment* completes in under 2 hours and *assembly* completes in 1-3 hours, using the same architecture and automated application interface. Assembly and Alignment based variant calling show significant accuracy gains compared to GATK *Best Practices* in benchmark testing. De novo assembly also allows for enhanced structural variant detection.

### Introduction

Whole genome sequencing informatics pipelines require both acceleration and accuracy to enable precision medicine efforts. A memory-centric approach, efficiently using tiers of solid state drives (SSDs) and DRAM, drives down run times and costs-per-genome. The compute advantage also allows for a dual pipeline – *de novo* assembly and reference alignment techniques followed by integrated variant calling. Here the benefits of both methodologies are available: highly accurate short variants via alignment and larger structural variants via assembly. CompStor Novos<sup>®</sup> is a fully automated compute appliance, enabling complete variant discovery in germline, short-read sequencing. Results demonstrate:

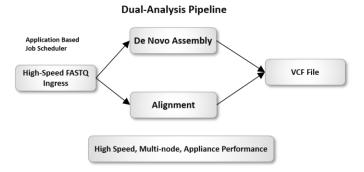
- 1. Run time acceleration with WGS being completed in 1.5 3 hours;
- 2. Superior variant calling accuracy to the GATK Best Practices pipeline;
- 3. Structural variant discovery not found with traditional pipelines.

Genomics has been called a "four-headed beast" by University of Illinois practitioners for its data

requirements around: acquisition, storage, distribution, and analysis<sup>1</sup>. The field has already eclipsed its largest big data competitors in astronomy and hyper-scaled social media (e.g. YouTube) in terms of sequencing capacity and overall data size. By 2025 an estimated 10 billion total genomes (human, plant and animal) could be completed. And the field's 2025 **annual** sequencing capacity could reach 1 zetta-base pairs (10<sup>21</sup>).<sup>1</sup>

CompStor Novos<sup>®</sup> addresses these data challenges with a memory-centric solution that effectively treats expansive SSD storage as an *in-memory* compute resource, driving accelerated analysis. The solution is multi-noded, with 2-8 commercial servers, and scales for varying WGS throughput requirements. A web-application job scheduler allows users to flexibly select several analysis options including *de novo* assembly and reference-based alignment, as shown in Figure 1. This

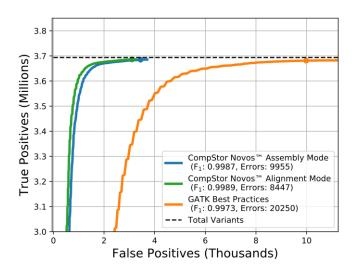
*ready-to-go* solution may be used by bioinformatic nonspecialists and avoids the complexities of maintaining multiple disparate open-source tools. High-speed ingress and egress of data is also optimized.



**Figure 1: CompStor Novos<sup>®</sup> Dual Pipeline** – A schematic showing high speed ingress of FASTQ files into an appliance cluster running either de novo assembly or reference alignment based analysis and VCF output.

## CompStor Novos® Accurate Variant Calling from Assembly <u>and</u> Alignment

CompStor Novos utilizes deep learning based methodologies to accurately call variants from both its de novo assembly and alignment based pipelines. The results show 50% fewer errors compared to the GATK Best Practices pipeline<sup>2</sup> (GATK) using Genome in a Bottle (GIAB) data with corresponding truth sets as shown in Figure 2. CompStor Novos Assembly and Alignment modes are compared against GATK using a Receiver Operator Characteristic (ROC) curve measuring true positivity and false positivity in short variants: 1. single nucleotide variants (SNVs); and, 2. insertions and deletions (indels) of less than 50 base pairs. These



accuracy advantages extend to all GIAB data and truth sets, as shown in Table 1.

Figure 2: ROC curve – comparison of true positives versus false

CompStor Novos <sup>®</sup>	<b>GATK Best Practices</b>
.9987	.9973
.9987	.9976
.9984	.9971
.9984	.9970
.9983	.9954
.9991	.9980
.9990	.9978
.9987	.9972
9,726	20,165
52%	
	.9987 .9987 .9984 .9984 .9983 .9991 .9990 .9987 9,726

positives for CompStor Novos' de novo assembly and alignment modes compared to a GATK Haplotype caller pipeline using HG001 with 35x coverage.

## Assembly specific pipeline results

*De novo* DNA assembly reconstructs genomes from DNA sequence reads without the use of a reference template. It is, therefore, unbiased by inherent differences between the personal genome and the reference template. *De novo* methods are widely considered too computationally intensive for routine, high throughput variant calling applications, requiring 12-72 hours depending on coverage depth and computing resources. Therefore, *de novo* assembly techniques are often restricted to lower throughput applications: model organism assembly; long-read sequencing; linked-reads; and Hi-C/3C data. In addition, variant calling from *de novo* assembly is difficult to accurately implement. CompStor Novos changes this dynamic with accurate 1-3 hour variant calling, offering new variant discovery opportunities.

CompStor Novos assembly accurately calls short variants from assembled contigs and provides complex structural variants (SV) detection opportunities. Our results show:

- Superior variant calling accuracy to the most reliable alignment based approaches for SNVs and indels with less than 50 base pairs (Figure 2);
- **2.** Unique subset of truth-set-verified short variants present, approximately 2,000 per genome. These variants are disproportionately indels; and,

**3.** Structural variant (SV) detection from contigs with base pair level resolution not possible from short-read alignment based methods.

Overall variant calling performance from de novo assembly was evaluated in a joint study with the Mayo Clinic. HG001 and HG002 from the GIAB Consortium were used with sequencing coverages of 35X and 100X for both subjects. The full results are in academic press review with collaborators from the Mayo Clinic<sup>3</sup>.

# Novos Assembly: Previous difficulties calling variants from assembled contigs

De novo assemblers have not previously been able to match alignment based variant calling given technical difficulties inherent in relating to a reference genome.

CompStor Novos assembly also showed little to no variant allele frequency (VAF) bias in its variant calling. VCF bias is the tendency for some alignment-based protocols to misrepresent heterozygous indels of increasing length<sup>3</sup>.

Within GIAB datasets and the short variant regime (SNVs and <50bp indels), the assembly pipeline discovers approximately 2,000 unique short variants per genome not found with common alignment pipelines. These variants are disproportionality indels (40%) and indicate the assembly pipeline's ability to discover more complex short variants.

#### **Novos Assembly: Revealing Structural Variants**

Structural and other complex variation in the personal genome are preserved in the CompStor Novos assembled contigs. For HG002, 386 SVs were detected with sizes between 50 and 21,046 bps. Of these 386 SVs, 346 were confirmed in the GIAB truth set. Table 1 shows four of these CompStor Novos-discovered variants which were not discoverable in the GATK alignment based genome.

Contig length	Structural Variant	(Chr)	Position	Affected gene
3086	17210 bp deletion	7	109453901	
2937	325 bp deletion	15	64633163	NG_051236.1
10974	542 bp insertion	8	27295979	NG_029510.1
4912	3630 bp insertion	4	97423310	

**Table 2:** CompStor Novos<sup>®</sup> structural variant detection — Listing of four structural variants and their associated genomic information.

## **Tiered-memory architecture**

The per genome costs to assemble and call variants in precision medicine is a function of the:

- 1. number of bioinformatic pipelines required to obtain a complete set of genomic variants;
- 2. automation in the total informatics schema; and,
- 3. run time for the algorithms.

CompStor Novos addresses the first two with a multioption variant discovery solution and an automated FASTQ $\rightarrow$ VCF user interface. The proprietary tieredmemory architecture shrinks # 3 *run time* to several hours depending upon the chosen cluster size and sequencing coverage, as shown in Table 3. The compute architecture, run times, and associated costs are discussed below.

As with most large-data problems, genome informatics benefits from extreme amounts of online memory. However, not all data in memory is accessed at the same rate, nor with the same criticality in overall performance, a situation akin to database caching. CompStor Novos' compute innovation is to optimize thread scheduling, data classification, data structure design, and algorithm choices in an Overlap Layout Consensus (OLC) based assembly algorithm. The nodes in each cluster perform as if they had 12.8 TB of DRAM, wherein up to 90% of that total memory is actually resident in high performance SSDs. This feature is the key factor for achieving supercomputer-like performance with commercial offthe-shelf (COTS) servers while maintaining low costs.

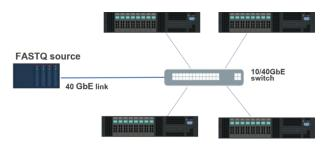


Figure 3: A 4-node, CompStor Novos® compute cluster

## Run times & per genome costs

CompStor Novos appliance solution is optimized for an automated and fast ingress of short read FASTQ data as shown in Figures 3. A web app schedules sequential jobs and lets the user automate and supervise the analysis process. Run times are shown for various node configurations in Table 3. The times compare well to supercomputing and hardware accelerator solutions.

ASSEMBLY		ALIGNMENT	
Configuration	Run Time	Configuration	Run Time
2 nodes	3 hours	2 nodes	1.8 hours
4 nodes	2 hours	4 nodes	1 hours
8 nodes	1 hour	8 nodes	.66 hours

**Table 3**:
 CompStor Novos<sup>®</sup> pipeline run times by node configuration for both alignment and assembly modes.

## Conclusion

Accurate and high speed variant calling is crucial for the routine implementation of precision medicine. CompStor Novos provides greater accuracy than the GATK Best Practices pipeline with significantly better F-scores over all GIAB datasets. Run times are also dramatically faster, completing in 1-3 hours depending on nodes and The CompStor® architecture sequence coverages. leverages significant SSD-based flash memory coordinated with DRAM to drive accelerated compute times for bioinformatic pipelines. A dual pipeline offers both de novo assembly and reference alignment based variant calling. Both pipelines deliver SNVs and short indels with greater accuracy than open source and commercial solutions. In addition, SVs may be identified with fidelity in the assembled contigs of the de novo assembly.

Future software releases will include automated SV detection, and reference aided assembly methods. CompStor® is also a platform for massive data analytics jobs, performing singular value decomposition (SVD), principal component analysis (PCA), Least Squares (LSQR) solutions, and other AI-related analyses at TB scale.

## **About OmniTier**

**OmniTier Inc.,** founded in 2015, develops and supports integrated software solutions for memory-centric infrastructure applications, including high performance object caching, scientific analysis for machine learning, AI, and genomics. Its leadership team has a track record of delivering many industry firsts in data storage and access across different media types. The company has offices in Milpitas, California, and Rochester, Minnesota.

## References

1 Big Data: Astronomical or Genomical? Stephens ZD, Lee SY, Faghri F, Campbell RH, Zhai C, Efron MJ, et al. (2015) PLoS Biol 13(7): e1002195.

- 2 **The Genome Analysis Toolkit: a MapReduce framework for** analyzing next-generation DNA sequencing data McKenna A, Hanna M, Banks E, Sivachenko A, Cibulskis K, Kernytsky A, Garimella K, Altshuler D, Gabriel S, Daly M, DePristo MA, 2010 GENOME RESEARCH 20:1297-303
- 3 CompStor Novos: a low cost yet fast assembly-based variant calling for personal genomes – Academic Paper in press with Mayo Clinic collaborators, <u>https://www.biorxiv.org/content/biorxiv/early/2018/12/04/48</u> 6092.full.pdf